

Pressure Gage OPL Series 4-1/2 in. (114mm) Diameter Dial

The OPL Series pressure gage instruments are combination pressure indicating gages with adjustable low and high limit switches. Limit switches can be wired directly to electric pilot circuits to operate alarms, shutdown or the start/stop of engines and electric motors. Surface mount or panel mount enclosure is available for most versions. All versions feature a 4-1/2 in. (114 mm) dial for easy viewing. Adjustable limit switches are accessible from the front of the gage instrument. Limit contacts have self-cleaning motion to enhance electrical continuity.

Other versions available (details on next page):

- Gage only without contacts
- Gage instrument with built-in latching relay for startstop operations.

Specifications

Case: Die cast aluminum; weatherproof

Contact Ratings:

OPLC & OPLFC: 1 SPDT; Center off; 2A, 30VDC / 0.1 A, 125 VAC SPDT dry relay contacts; 10A, 125 VAC

Dial: 4-1/2 in. (114 mm) white on black, dual scaled psi /kPa

Gage Accuracy: 2-1-2; $\pm 2\%$ for the first and last quarters of the scale, the middle half is $\pm 1\%$

Geared Movement: 302 and 304 stainless steel

Lens: Optically clear polycarbonate

Pointer: High visibility with a pointer calibration hub

Process Connection: Available in 1/4 NPT and 1/2 NPT

Sensing Element: Select from bronze or 316 stainless steel bourdon tube





1 Selected configurations are third-party listed. Consult factory for details.

2 Options not available on all models or configurations.

3 Products covered by this bulletin comply with EMC Council directive 89/336/EEC regarding electromagnetic compatibility as noted.



Product Selection Information

WARNING: Selection of the proper gage instrument should include consideration for the service application, the medium being measured, electrical ratings, hazardous area requirements and general operating conditions. Improper selection and/or application may be detrimental to the gage instrument and could cause failure in the operating system and possibly personal injury or property damage. If in doubt, consult our sales/engineering staff.

Base Models



OPLC

The **OPLC** is a surface mount, indicating pressure gage and switch. Adjustable high and low limit, ungrounded contacts are used to operate alarm, shutdown or start-stop circuits. Pointer closure against either of the adjustable contacts completes the pilot-duty circuit. An SPST toggle switch is provided to override the low limit contact for equipment startup. Suitable for engines or electric motors with appropriate magnetic switch or transformer relay assembly.





OPLFC and OPLFG

The **OPLFC** is a panel mounting version of the OPLC. It has all of the features of the OPLC except the low limit contact lockout. The lockout must be done externally through the control circuit. The OPLFC is typically used in control panels for compressors, pumps, etc. This version can be environmentally sealed with either the ES or OS options. Contact lead termination is by pigtail wires.

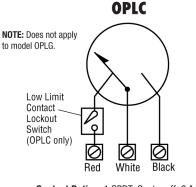
The **OPLFG** is an indicating only pressure gage instrument. Same as the OPLFC except without switch (limit) contacts.

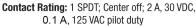


1 Selected configurations are third-party listed. Consult factory for details.

2 Options not available on all models or configurations.

3 Products covered by this bulletin comply with EMC Council directive 89/336/EEC regarding electromagnetic compatibility as noted.

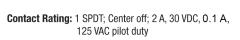








Red



White

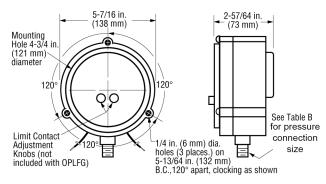
σ

σ

Black


OPLC 8-7/16 in. (214 mm) 3-3/8 in. Lockout 1/2 NPT Conduit (86 mm) Toggle Switch (OPLC only) \ _7-7/8 in. (200 mm) (OPLCE) • - 3-15/16 in (100 mm) 1/2 NPT Conduit ଷ 4-1/32 in. (102 mm) O (OPLC) \odot 0 9/32 in. (7 mm) dia. 3 holes — QÇ See Table B for pressure connection Limit Contact Adjustment Knobs NOTE: OPLCE does not size Щ Ш (not included with OPLG) include mounting flange.

OPLFC and OPLFG



Options and Accessories

Tamper-proof Contact Accessory Part Number 05000610



Pulsation Dampener

- Eliminate pointer contact flutter on pressure gage and instruments which are subject to pulsating pressure from reciprocating pumps or compressors.
- Allow close high-low contact settings for more accurate pressure indication and equipment control.
- Decrease wear on internal geared movement and increase the life of your instrument by eliminating excessive strain and unnecessary pointer movement.
- Available in brass, carbon steel and stainless steel.
- Must be ordered separately.



How to Order

Options listed below. All configurations may not be available. Call your sales representative or FW Murphy for more information.

