Swichgage *Mitter* Instrument Series

Pressure Swichgage® Instrument with 4-20 mA Output







Reasons to Use a Swichgage Mitter Instrument

- Easily Add Pressure Transmitter Upgrades.
- Cost Effective Less Downtime for Installation; Fewer Parts.
- Combination Indicating Gage, Pressure Limit Switches and 4-20 mA Output (0.5% Accuracy).
- High Visibility Dial 4-1/2 inch (114 mm) Dia.
- Adjustable High and Low Pressure Limit Contacts Fed Through Strain Relief Cord Grips.
- Environmentally Sealed Option Available.

Description

The SGM45F Swichgage Mitter instrument is a combination 4-20 mA pressure transmitter and a pressure indicating gage with adjustable low and high limit contacts or snap acting switches. Limit switches can be wired directly to electric pilot circuits to operate alarms, shut down or start/stop engines and electric motors.

The SGM45F features a 4-1/2 in. (114 mm) dial for easy viewing. Adjustable limit switches are accessible from the front and limit contacts have self-cleaning motion to enhance electrical continuity. Gage-only models, without switches (Gage Mitter instrument) are available.

Swichgage Instrument **Specifications**

Case: Die cast aluminum; weatherproof. Contacts: See Installation Manual.

Dial: 4-1/2 in. (114 mm) white on black, dual

scaled psi /kPa.

Gage Accuracy: ±2% for the first and last quarters of the scale, the middle half is $\pm 1\%$.

Geared Movement: 302 & 304 stainless steel. Lens: Optically clear polycarbonate.

Pointer: High visibility, has pointer calibration hub. Temperature Effect: 1.5 % per 100°F.

Over Pressure/Proof Pressure: No more than 10% without calibration shift.

Sensing Element: 316 stainless steel bourdon tube. Process Connection: 1/4 NPT Drawn C-Tube Thru 1,000 psi (6.89 MPa) [68.95 bar] 1/2 NPT Drawn Helical 1,500/2,000 psi (10.3/13.8 MPa) [103.4/137.9 Bar].

4-20 mA Output **Specifications**

Accuracy (Full Scale, Best Straight Line): ±0.5% including non-linearity, hysteresis and repeatability.

Over Pressure / Proof Pressure / Burst Pressure: See Installations Manual.

Temperature:

Operating: -40 to 180°F (-40 to 82°C). Compensated: +14 to 120°F (-10 to 50°C). **Total Thermal Effects Over Compensated**

Range: ±2% FS TEB **Environmental Effect:** Humidity: No effect.

Shock/Vibration: Negligible effect unless severe. Physical: Wetted Parts: 316L stainless steel,

Hastelloy C276.

Electrical Cable: Shielded cord set with female plug to mate with sealed male connector (on the back of the unit), 78.74 in. (2 m) long.

Power Requirements: Typically 24 VDC required. Using the Loop Resistance Graph, 10-30 VDC.

Output: 4-20 mA, 2-wire.

Insulation: Greater than 100 Mohms @ 500 VDC. Contact lead termination is by pigtail wires.

Shipping Weights: 3 lbs 7 oz (1.6 kg). **Shipping Dimensions:** 9-1/4 x 8-1/4 x 5-1/2 in.

(235 x 210 x 140 mm).

Options

Environmentally Sealed: The "ES" option helps minimize damage caused by the elements.



Pulsation Dampener

Eliminate pointer contact flutter on pressure Swichgage Mitter

instruments which are subject to pulsating pressure from reciprocating pumps or compressors.

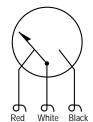
Available in brass, carbon steel and stainless steel. For ordering instructions, refer to bulletin number PD-95145B.

Special Note: "When used in pulsating service such as positive displacement pumps or compressor discharge monitoring, a pulsation dampener must be used or product may not be covered by warranty.



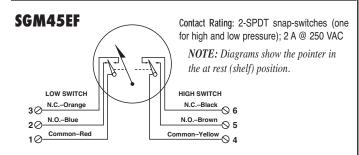
Typical Wiring Diagrams


SGM45F



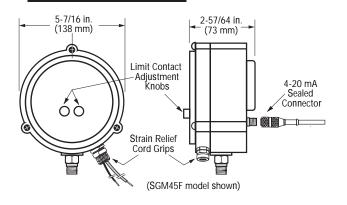
SPST Contacts: 1 SPST; Center off; 2A, 30 V DC, 1A, 125 VAC pilot duty.

NOTE: When using in Hazardous Environment defined by CSA as Class I, Group C & D, Div. 2, energy level across switch contacts must not exceed nonincendive levels as defined by CSA.





Dimensions



How to Order

Specify the model = <u>SGM45F-1000-ES</u>

Base Model

SGM45F= Round Case; SPST Contacts,

Center off.

*SGM45EF= Round Case; SPDT Snap Switches

*SGM45FG= Round Case;

w/ 4-20 mA only; w/o contacts.

*Non-stock-call for delivery.

Gage Range (psi)	Transmitter range
30V30	30V30
30V100	30V100
30	30
60	100
100	100
200	400
400	400
600	1000
1000	1000
1500	2000
2000	2000

Options

ES= Environmentally Sealed **Blank**= No Options

Note:

Transmitter and Gage ranges may be different. Verify actual range on product nameplate.

Indicating Dials

All dials are dual scaled psi and kPa/MPa. Single scale dials and custom dials available (Additional charges may apply).

Warranty

A limited warranty on materials and workmanship is given with this FW Murphy product. A copy of the warranty may be viewed or printed by going to www.fwmurphy.com/support/warranty.htm



In order to consistently bring you the highest quality, full featured products, we reserve the right to change our specifications and designs at any time. MURPHY, the Murphy logo, and SwichgageMitter® are registered and/or common law trademarks of Murphy Industries, Inc. This document, including textual matter and illustrations, is copyright protected by Murphy Industries, Inc., with all rights reserved. (c) 2006 Murphy Industries, Inc.